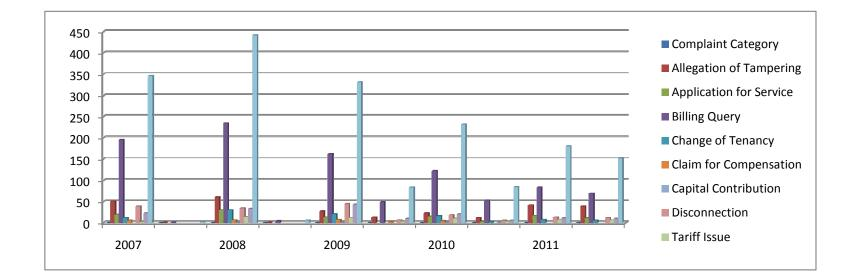
Month	GPL		G	WI	G	ГТ	DIGICEL		
	Rec'd	Closed	Rec'd	Closed	Rec'd	Closed	Rec'd	Closed	
January	31	8	11	7	9	9	-	-	
February	28	6	11	7	3	2	-	-	
March	36	9	6	5	4	4	-	-	
April	52	6	10	6	5	3	-	-	
May	33	0	11	1	5	4	-	-	
Total	180	29	49	26	26	22	-	-	

COMPLAINTS FIGURES AS AT MAY 31, 2011

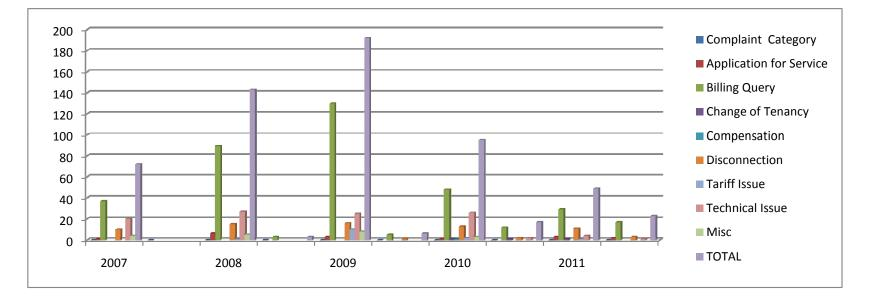
Complaint against GPL

	2007		2008	2008		1	2010		2011	
Complaint Category	Rec'd	Active								
Allegation of Tampering	51	1	60	1	27	13	23	12	42	38
Application for Service	20		30		13		15	3	17	11
Billing Query	195	1	234	4	162	49	122	53	83	69
Change of Tenancy	12		30		21		16	2	7	5
Claim for Compensation	5		6		7	2	4			
Capital Contribution			1		1		1	1		
Disconnection	38		34		45	6	19	5	13	12
Tariff Issue	2		14		12	3	10	3	7	6
Technical Issue	23		33		44	10	21	5	11	10
TOTAL	346	2	442	5	332	83	231	84	180	151



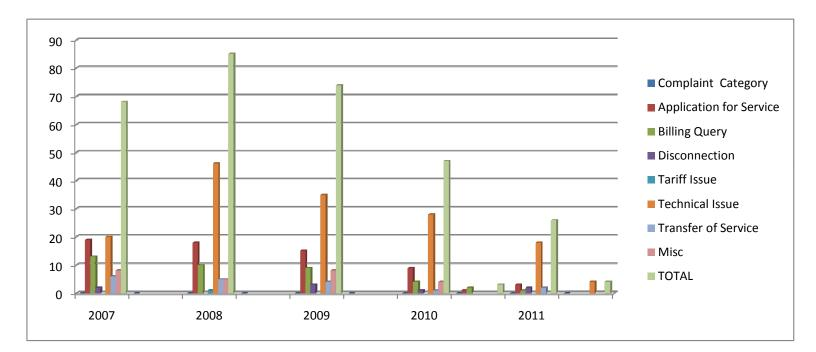
Complaint against GWI

	2007		2008		2009	1	2010		2011	
Complaint Category	Rec'd	Active								
Application for Service	1		6		3		1		3	2
Billing Query	37		89	3	130	5	48	12	29	17
Change of Tenancy							1	1	1	
Compensation							1			
Disconnection	10		15		16	1	13	2	11	3
Tariff Issue			1		10		2		1	
Technical Issue	20		27		25		26	2	4	1
Misc	4		5		8		3			
TOTAL	72		143	3	192	6	95	17	49	23



Complaint against GTT

	2007		2008		2009	1	2010		2011	
Complaint Category	Rec'd	Active								
Application for Service	19		18		15		9	1	3	
Billing Query	13		10		9		4	2	1	
Disconnection	2				3		1		2	
Tariff Issue			1							
Technical Issue	20		46		35		28		18	4
Transfer of Service	6		5		4		1		2	
Misc	8		5		8		4			
TOTAL	68		85		74		47	3	26	4



Complaint against Digicel

	2007		2008		2009		2010		2011	
Complaint Category	Rec'd	Active								
Billing Query	5		1		1					
Technical Issue	1		2							
Misc					1					
TOTAL	6		3		2					

Total Complaints Received

	2007		2008		2009		2010		2011	
	rec'd	active								
GPL	346	2	442	5	332	83	231	84	180	151
GWI	72		143	3	192	6	95	17	49	23
GTT	68		85		74		47	3	26	4
DIGICEL	6		3		2					
TOTAL	492	2	673	8	600	89	373	104	255	178

